

Short Term
Interest Rate Benchmarks

LIBOR Trade Association Working Party

Tim Bowler

IBA, President

May 2019



LIBOR End-Users Survey Results

OVERVIEW

ICE Benchmark Administration (IBA) launchedthe survey on the use of LIBOR on December 4, 2018, in order to identify the LIBOR settings that are most widely used. The survey closed on February 15, 2019, and the results are published herein and at https://www.theice.com/iba/ice-benchmark-administration-survey-on-the-use-of-libor.

Using the results of this survey and other outreach work, IBA will work with globally active banks to seek to publish certain LIBOR settings after year-end 2021. IBA expects to issue further press releases regarding this work as it progresses.

The primary goal of IBA's work in seeking to obtain sufficient banking industry support to publish certain LIBOR settings after year-end 2021 is to provide these settings to users with outstanding LIBOR-linked contracts that are impossible or impractical to modify. Any such settings will need to be compliant with relevant regulations and in particular those regarding representativeness.

IBA's work is also designed to facilitate the industry's progress towards an orderly adoption of alternative 'risk-free' reference rates into the financial system, as called for by the Financial Conduct Authority and the central banks.

Notwithstanding the results of the survey and IBA's work, there is no guarantee that any LIBOR settings will continue to be published after year-end 2021. Users of LIBOR should not rely on the continued publication of any LIBOR settings when developing transition or fall backplans.

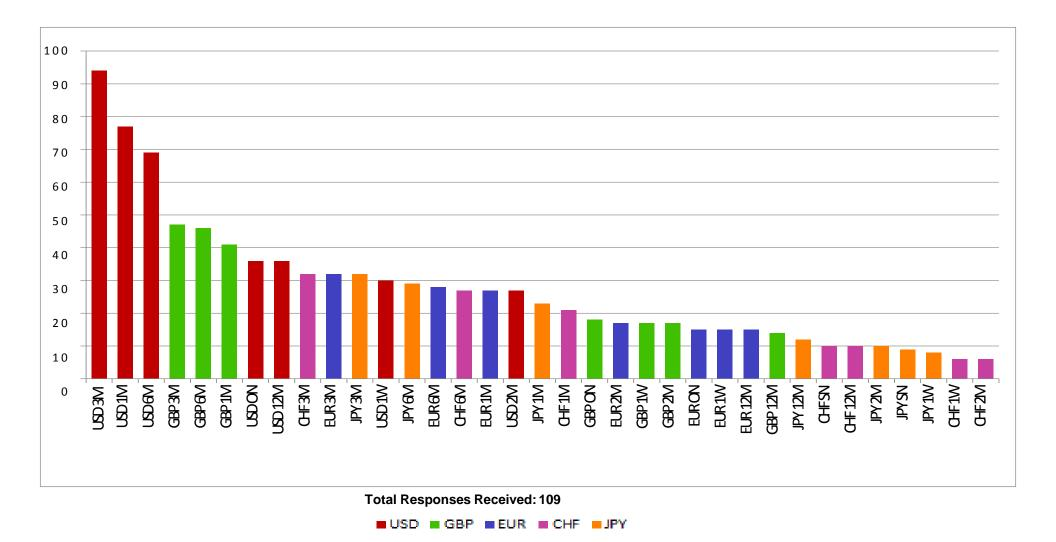


SURVEY QUESTION 1

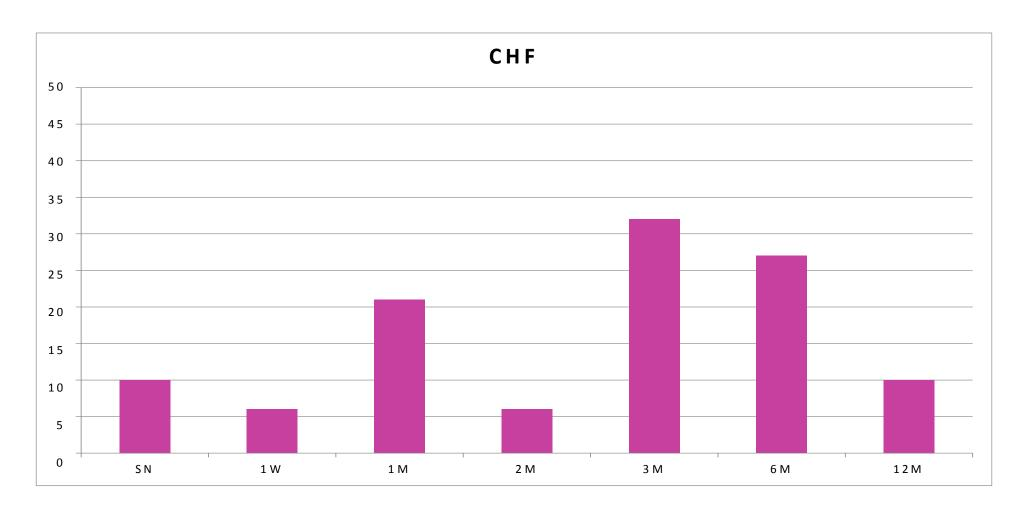
"IBA would like to understand which LIBOR currency and tenor pairs you and/or your organisation use the most and for which you would like to see IBA work to seek an agreement with globally active banks to support publication after 2021. Please select up to a maximum of 17 currency and tenor pairs."



NUMBER OF RESPONDENTS SELECTING EACH LIBOR CURRENCY AND TENOR PAIR



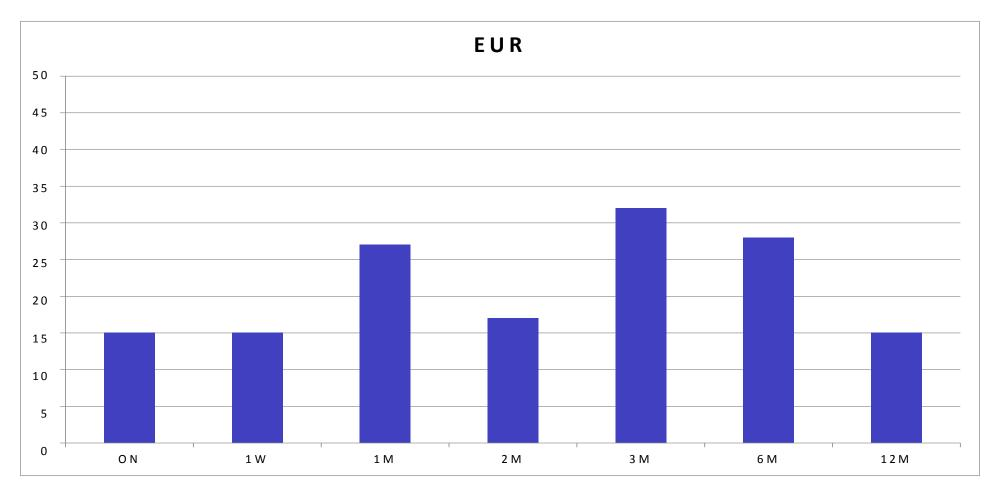
NUMBER OF RESPONDENTS SELECTING LIBOR CURRENCY AND TENOR PAIRS: CHF



© Copyright 2019 ICE Benchmark Administration Limited



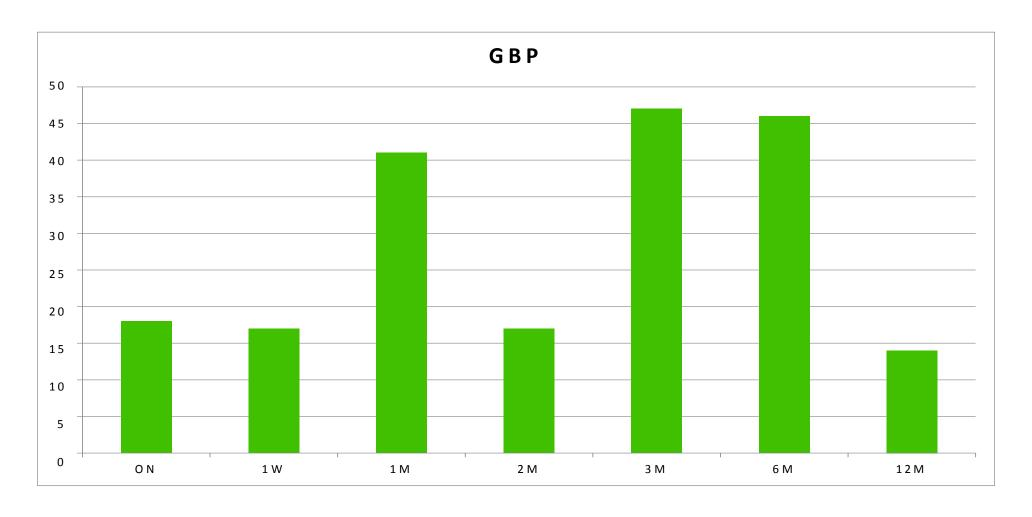
NUMBER OF RESPONDENTS SELECTING LIBOR CURRENCY AND TENOR PAIRS: EUR1



¹ The survey noted that it related to EUR LIBOR as administered by IBA and not EURIBOR as administered by the European Money Markets Institute (EMMI)

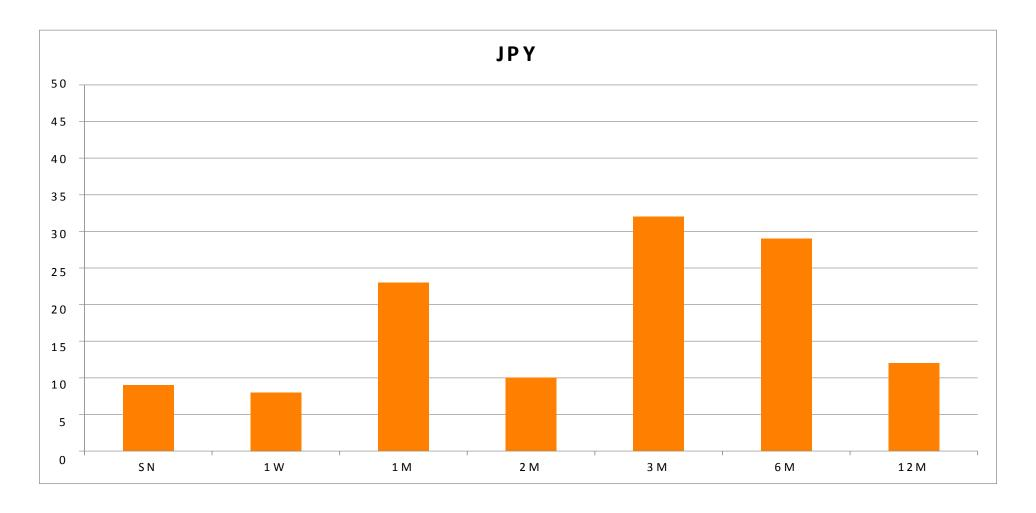


NUMBER OF RESPONDENTS SELECTING LIBOR CURRENCY AND TENOR PAIRS: GBP



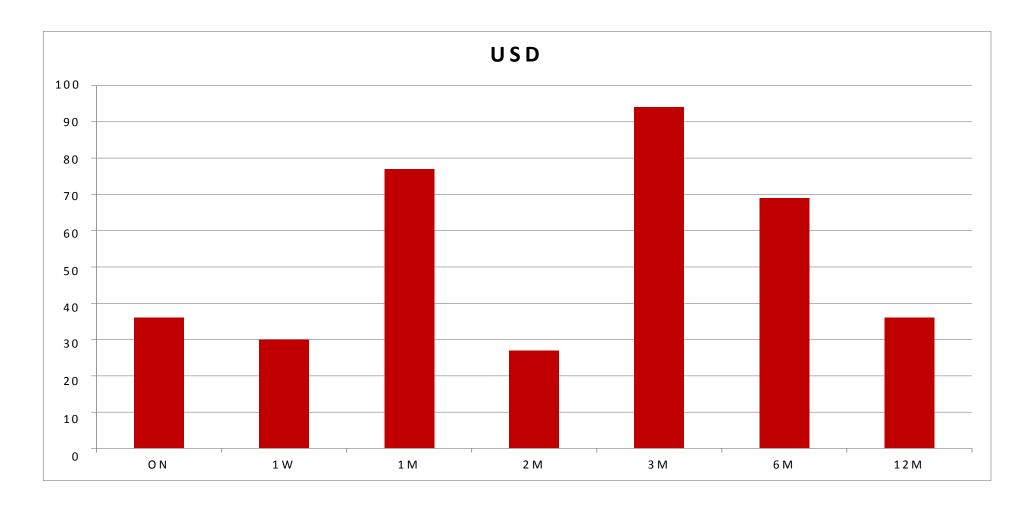


NUMBER OF RESPONDENTS SELECTING LIBOR CURRENCY AND TENOR PAIRS: JPY





NUMBER OF RESPONDENTS SELECTING LIBOR CURRENCY AND TENOR PAIRS: USD





SURVEY QUESTION 2

"Please set out the main uses of the currency and tenor pairs you use the most.

Where possible, please also provide an estimated notional amount (US\$ equivalent) for your outstanding contracts referencing LIBOR today."



USAGE TYPE/OUTSTANDING NOTIONAL AMOUNT RESPONSES FOR EACH SELECTED LIBOR CURRENCY AND TENOR COMBINATION¹

| | <\$10mm | \$10mm-\$50mm | \$50mm-\$100mm | \$100mm-\$500mm | \$500mm-\$1bn | \$1bn-\$10bn | \$10bn-\$50bn | >\$50bn | N/A | Total |
|--|---------|---------------|----------------|-----------------|---------------|--------------|---------------|---------|-----|-------|
| Capital/perpetual securities | | | 4 | 3 | 1 | | | | | 8 |
| Cash flow discount rates | 3 | 10 | 4 | 2 | 1 | | | 1 | | 21 |
| Cleared OTC derivatives | 6 | 2 | 2 | 2 | 2 | 9 | 8 | 16 | 16 | 63 |
| Corporate lending and leasing (including syndicated loans) | 47 | 40 | 24 | 83 | 21 | 46 | 16 | 7 | 69 | 353 |
| Exchange traded derivatives | 36 | 1 | 7 | 3 | | 1 | | 1 | | 49 |
| Floating rate notes | 2 | 4 | 3 | 9 | 5 | 16 | 2 | 4 | | 45 |
| Inter/intra-company loans | 1 | | 1 | 2 | 1 | 2 | | | | 7 |
| Internal risk management | 29 | | | | | | | | | 29 |
| Market analysis (e.g. valuations, internal transfer pricing) | 4 | | | | 3 | 2 | 2 | | | 11 |
| Multiple uses (e.g. corporate lending and cleared OTC derivatives) | 4 | | | 4 | 3 | 9 | 6 | 59 | 50 | 135 |
| Other (Please specify in 'Additional Information' box) | | | | 3 | | 4 | | 1 | 26 | 34 |
| Retail products (e.g. consumer loans, credit cards, mortgages, investment products) | 5 | 1 | 5 | 5 | 1 | 5 | 2 | 1 | | 25 |
| Securities lending | 3 | | 1 | 1 | | | | | | 5 |
| Securitization structures (e.g. Mortgage Backed Securities, Asset Backed Securities) | 7 | 2 | 10 | 9 | 5 | 15 | | 1 | | 49 |
| Uncleared OTC derivatives | 20 | 20 | 7 | 18 | 5 | 33 | 7 | 1 | 8 | 119 |
| All Currency/Tenors Total | 167 | 80 | 68 | 144 | 48 | 142 | 43 | 92 | 169 | 953 |

¹ Survey respondents were asked to provide the main use and estimated outstanding notional amount for each currency and tenor combination they selected in question one. Therefore, multiple uses/notional amounts may have been selected by each respondent.



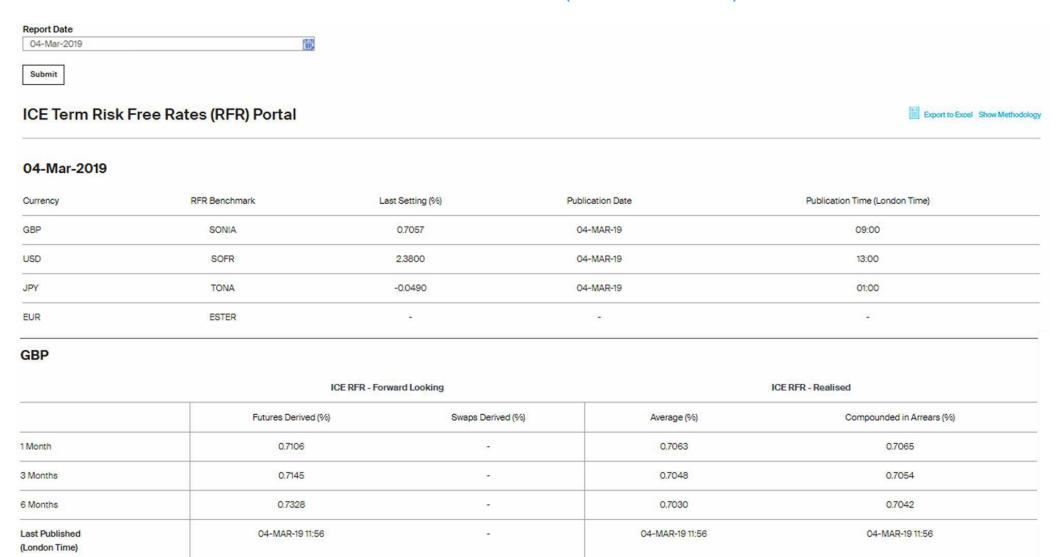
Risk Free Rates (GBP)

ICE Term RFR Portal

- Launched: October 10th, 2018
 - https://www.theice.com/marketdata/reports/244
 - Published daily (approx. 11:55am and 14:15pm GMT)
 - 3,720 unique PC / terminal views to date
- Overnight Risk Free Rates (RFR) for select currencies as published: GBP, USD, JPY and EUR (TBD)
- Realised interest rates over a one, three and six month time period:
 - Simple Average, and
 - Compounded Average using a methodology that mirrors the formula in 2006 ISDADefinitions
- Preliminary indicative forward-looking term settings:
 - GBP at this time
 - Futures Derived only (SONIA 1M Settlement Price)
 - Indication of a desire to produce swap-based forward-looking SONIA rates
- White Paper
 - www.theice.com/publicdocs/IBA_ICE_Term_Risk_Free_Rates_October_2018.pdf



ICE Term RFR Portal – GBP (04 MAR 2019)



ICE Term RFR Portal – GBP (04 MAR 2019, TEST PAGE)

Report Date

04-Mar-2019

Submit

ICE Term Risk Free Rates (RFR) Portal



04-Mar-2019

| Currency | RFR Benchmark | Last Setting (%) | Publication Date | Publication Time (London Time) |
|----------|---------------|------------------|------------------|--------------------------------|
| GBP | SONIA | 0.7057 | 04-MAR-19 | 09:00 |
| USD | SOFR | 2.3800 | 04-MAR-19 | 13:00 |
| JPY | TONA | -0.0490 | 04-MAR-19 | 01:00 |
| EUR | ESTER | - | - | - |

GBP

| | ICE RFR - For | ward Looking | | ICE RFR - Realised | | |
|--|---------------------|-------------------|----------------|---------------------------|--|--|
| | Futures Derived (%) | Swaps Derived (%) | Average (%) | Compounded in Arrears (%) | Compounded in Arrears (%) with 5 business days lag* | |
| 1 Month | 0.7106 | - | 0.7063 | 0.7065 | 0.7057 | |
| 3 Months | 0.7145 | - | 0.7048 | 0.7054 | 0.7050 | |
| 6 Months | 0.7328 | - | 0.7030 | 0.7042 | 0.7041 | |
| Last Published (London Time) | 04-MAR-19 11:56 | - | 04-MAR-1911:56 | 04-MAR-19 11:56 | 04-MAR-19 11:56 | |
| © Copyright 2019 ICE Benchmark Administration Limited INTERCONTINENTAL EXCHANGE 16 | | | | | | |

Sterling Risk Free Rates - Benchmarks

Realised SONIA Rates

- IBA expects to make available realised SONIA settings for <u>contractual use</u> on an on-going basis from 01 July 2019:
 - One, three and six month settings
 - Simple average and compounded, rounded to four decimal places
 - UK business days
 - Spot and with a five business day lag
- IBA will use the identical publication and distribution technology currently used for GBP LIBOR rates:
 - Direct to end users through a FTP
 - Data provided to all major data redistributors
- Publication time to be determined. Either:
 - Shortly after the Bank of England publishes SONIA rates, or
 - Concurrent with GBP LIBOR's publication



Sterling Risk Free Rates - Benchmarks

Forward-Looking Term SONIA Rates

- IBA is committed to the development of a Forward Looking SONIA Reference Rate in accordance with:
 - Principles laid out by the FSB / OSSG,
 - Goals put forth by the Sterling Risk Free Rates Working Group, and
 - The BMR (the European Union benchmarks regulation)
- IBA is working in coordination with the Sterling Risk Free Rates Working Group and the relevant Sub-groups
- IBA will leverage existing infrastructure (e.g. ICE Term RFR Portal) and available benchmark methodologies (e.g. ICE Swap Rate) to be able to produce term settings that are robust and have sufficient redundancies to ensure daily publication

© Copyright 2019 ICE Benchmark Administration Limited



Sterling Risk Free Rates - Benchmarks

Suggested Forward-Looking Term SONIA Rates Methodology

| Step 1 : SONIA OIS - Firm Quotes | | | | |
|----------------------------------|--------------------------|---|--|--|
| Instrument | Methodology | Input Data | | |
| SONIA Overnight Indexed Swaps | Similar to ICE Swap Rate | Firm Bid and Offer quotes from CLOB of Regulated MTFs | | |

Fall-backs:

| Ste | n 2 - If Ste | n 1 Not Possible | : SONIA Futures - | Firm Quotes |
|-----|--------------|------------------|-------------------|--------------|
| OLE | p | th I MOLLOSSINIE | . SUNIA FULUICS | Filli Quotes |

| Instrument | Methodology | Input Data |
|---------------|---|--|
| SONIA Futures | Collect futures and SONIA input data and apply step function model ¹ | Firm Bid and Offer quotes from Regulated Futures Exchanges |

Step 3 - If Step 2 Not Possible : SONIA Futures - Settlement Price

| Instrument | Methodology | Input Data |
|---------------|--|--|
| SONIA Futures | Collect settlement futures prices and SONIA input data and apply step function model | Previous day settlement price from Regulated Futures Exchanges and SONIA overnight rates |

If Steps 1 to 3 do not produce a rate, IBA will republish the previous day's rate(s)



US Dollar ICE Bank Yield Index

Credit Sensitive Interest Rate Benchmarks

Options under consideration for lending contracts

- 1. Secured Overnight Funding Rate (SOFR) plus a spread adjustment that would become applicable during "periods of stress":
 - Either SOFR on a stand alone basis or an implied term SOFR rate, plus a conditional
 - Spread adjustment to be determined by either a market protocol or bi-lateral negotiation between borrowers and lenders
- The Bank Yield Index:
 - Proposed interest rate benchmark that measures unsecured credit yields of global banks in the tenors most widely used in lending contracts (i.e. one, three and six months)
 - Calculated daily based upon transactional data referencing unsecured bank obligations
- 1. Hybrid methodology:
 - Implied term SOFR settings for the tenors most widely used in lending contracts, plus a
 - Credit spread determined daily based upon transactional "spread" data referencing unsecured bank obligations



SOFR Plus a Spread Adjustment

- Lending contracts would incorporate a two tier pricing framework:
 - o In periods of economic and/or market stability loan pricing would be:
 - SOFR (the overnight rate or an implied term rate, if available), <u>plus</u> a
 - Credit spread, specific to the borrower
 - o In periods of economic and/or market "stress" loan pricing would be:
 - SOFR, *plus* a
 - Credit spread, specific to the borrower, <u>plus</u> an
 - Adjustment Spread to account for increased bank funding cost
- The trigger event for the inclusion of an Adjustment Spread could either be:
 - Market standard protocol, and/or
 - Bilaterally negotiated at the inception of a lending agreement



US Dollar ICE Bank Yield Index

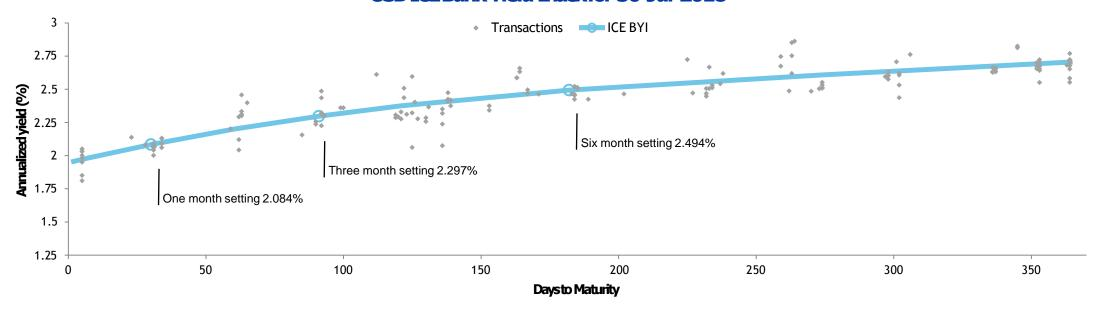
- The Bank Yield Index was developed to measure average unsecured bank yields in the money markets for the term settings (one, three and six months) most widely used in lending contracts
- The Index is calculated using eligible transactional input data representing short-term wholesale, U.S. dollar unsecured investment yields in respect of large banks:
 - Primary market funding transactions (e.g. eligible bank deposits, CP, CDs)
 - Secondary market bond transactions (e.g. trading of eligible short-dated bank bonds)
- IBA believes the Index has the potential to be an attractive replacement rate for USD LIBOR in funded and un-funded (e.g. revolvers) lending obligations:
 - Unsecured pricing index referencing a diverse set of banks
 - Forward-looking term settings
- To date the Bank Yield Index has shown a close correlation with other benchmarks that seek to incorporate the short-term, unsecured credit risk associated with financial institutions



Constructing the Bank Yield Index

Example calculations

USD ICE Bank Yield Indexfor 30-Jul-2018



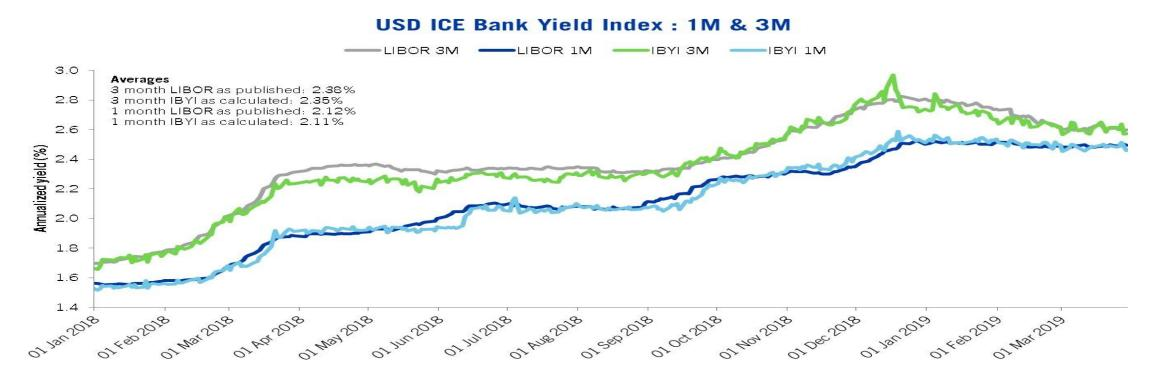
- Primary and secondary market transaction data points are collected daily in order to construct a credit-sensitive yield curve, using a third order polynomial regression¹
- One month, three months and six months Index settings are then determined from the yield curve at designated maturity points²

Where fewer data points than a defined target threshold are available on a given day for a publication tenor (i.e. one, three, or six months), data points from previous days (maximum of five days) will be incorporated into the curve. If there are still insufficient data points (using up to five days' data points), a contingency rate will be published based on the last rate derived using transaction data points and the standard methodology, adjusted for movements in risk free reference rates (e.g. OIS swaps, US Treasury yields, term SOFR [if available]).



Regression method and outlier treatment are subject to refinement following stakeholder feedback

US Dollar Bank Yield Index - Testing Data



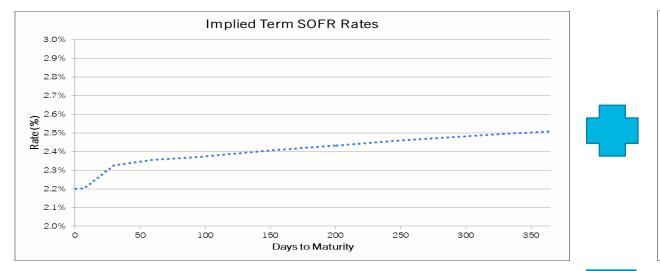
- Preliminary testing results do not exclude any "outlier" data (i.e. there is no trimming of data points far from the average results)
- IBA is seeking feedback from market participants¹ on how to approach "outlier" data

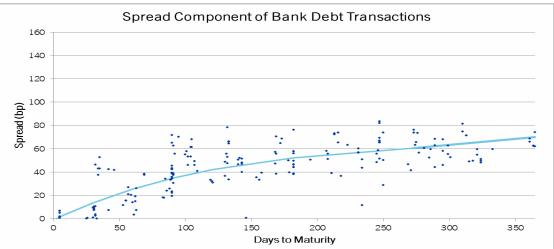


¹ IBA published a white paper introducing the Bank Yield Index on January 24, 2019. See feedback questions in the white paper.

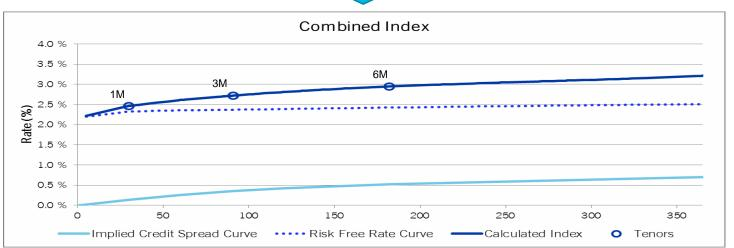
Hybrid Methodology

Leveraging implied term SOFR rates and credit spread data to produce an index











Disclaimer

ICE Benchmark Administration Limited (IBA) is authorised and regulated by the Financial Conduct Authority. ICE, LIBOR, ICE Swap Rate and ICE Benchmark Administration are trademarks of Intercontinental Exchange, Inc. (ICE) and/or its affiliates. All rights in these trademarks are reserved and none of these rights may be used without a written license from ICE and/or its affiliates, as applicable.

In receiving the proprietary information and data in this presentation, you acknowledge and agree that you shall not disclose, transmit, distribute or disseminate, either directly or indirectly through any third parties, the information and data contained herein, including files or URLs, to any person or entity without the express written consent of IBA. The information and data contained herein constitutes information and valuable property owned by IBA, its affiliates, licensors and/or other relevant third parties.

Intercontinental Exchange, Inc. (ICE) and IBA reserve all rights in the methodologies (patent pending) and information and data disclosed in this presentation, and in the copyright in this presentation. None of these rights may be used without a written licence from IBA.

The information and data provided in relation to the LIBOR end-users survey are a summary of the eligible responses to the questions asked in IBA's survey on the use of LIBOR. They are provided for information purposes only and should not be used for or relied upon for any purpose whatsoever.

Data and outputs relating to the ICE bank yield index and ICE term RFR portal are provided for information and illustration purposes only, might not be accurate or reliable and may not be used for any other purpose. In particular, they are not currently intended for use as, and IBA expressly prohibits their use as, an index by reference to which the amount payable under a financial instrument or a financial contract, or the value of a financial instrument, is determined, or as an index that is used to measure the performance of an investment fund with the purpose of tracking the return of such index or of defining the asset allocation of a portfolio or of computing the performance fees. Such outputs should not be used as a benchmark within the meaning of the EU Benchmarks Regulation or otherwise.

The ICE bank yield index methodologies disclosed in this document are subject to changes in response to feedback from market participants and other stakeholders and IBA's further development work, and might alter the information and data shown in this document. There is no guarantee that IBA will continue to test the ICE bank yield index, be able to source data to derive the index or publish the index in the future. Users of LIBOR should not rely on the potential publication of the index when developing and executing transition or fallback plans.

None of IBA, ICE, or any of its or their affiliates accepts any responsibility or will be liable in contract or tort (including negligence), for breach of statutory duty or nuisance or under antitrust laws or otherwise, or in respect of any damage, expense or other loss you may suffer arising out of or in connection with the information and data contained in or related to this presentation or any use that you may make of it or any reliance you may place upon it. All implied terms, conditions and warranties and liabilities in relation to the information and data are hereby excluded to the fullest extent permitted by law. None of IBA, ICE or any of its or their affiliates excludes or limits liability for fraud or fraudulent misrepresentation or death or personal injury caused by negligence.



About Intercontinental Exchange

Intercontinental Exchange (NYSE: ICE) is a Fortune 500 company formed in the year 2000 to modernize markets. ICE serves customers by operating the <u>exchanges</u>, <u>clearing houses</u> and information services they rely upon to invest, trade and manage risk across global financial and commodity markets. A leader in market data, <u>ICE Data Services</u> serves the information and connectivity needs across virtually all asset classes. As the parent company of the <u>New York Stock Exchange</u>, the company is the premier venue for raising capital in the world, driving economic growth and transforming markets.

Trademarks of ICE and/or its affiliates include Intercontinental Exchange, ICE, ICE block design, NYSE and New York Stock Exchange. Information regarding additional trademarks and intellectual property rights of Intercontinental Exchange, Inc. and/or its affiliates is located at http://www.intercontinentalexchange.com/terms-of-use. Key Information Documents for certain products covered by the EU Packaged Retail and Insurance-based Investment Products Regulation can be accessed on the relevant exchange website under the heading "Key Information Documents (KIDS)."

Safe Harbor Statement under the Private Securities Litigation Reform Act of 1995 -- Statements in this press release regarding ICE's business that are not historical facts are "forward-looking statements" that involve risks and uncertainties. For a discussion of additional risks and uncertainties, which could cause actual results to differ from those contained in the forward-looking statements, see ICE's Securities and Exchange Commission (SEC) filings, including, but not limited to, the risk factors in ICE's Annual Report on Form 10-K for the year ended December 31, 2018, as filed with the SEC on February 7,2019.

